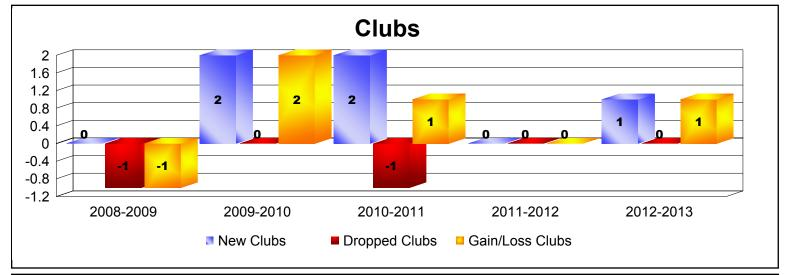
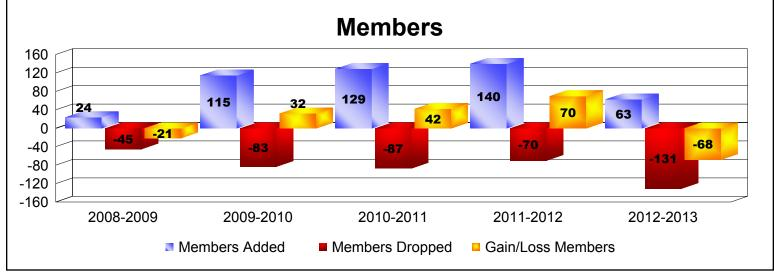
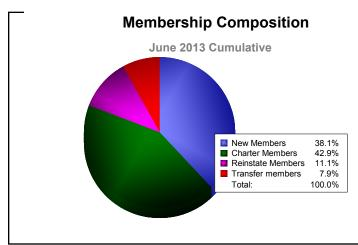
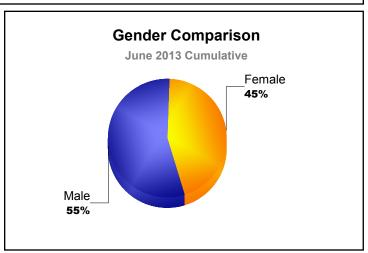
District 351 JORDAN As of June 2013 Cumulative

Year	New Clubs	Dropped Clubs	Gain/ Loss Clubs	New Members	Charter Members	Reinstate Members	Transfer Members	Total Member Added	Total Members Dropped	Gain/ Loss Members
2008-2009	0	-1	-1	20	0	0	4	24	-45	-21
2009-2010	2	0	2	37	51	24	3	115	-83	32
2010-2011	2	-1	1	38	61	25	5	129	-87	42
2011-2012	0	0	0	86	27	15	12	140	-70	70
2012-2013	1	0	1	24	27	7	5	63	-131	-68
Average	1	0	1	41	33	14	6	94	-83	11



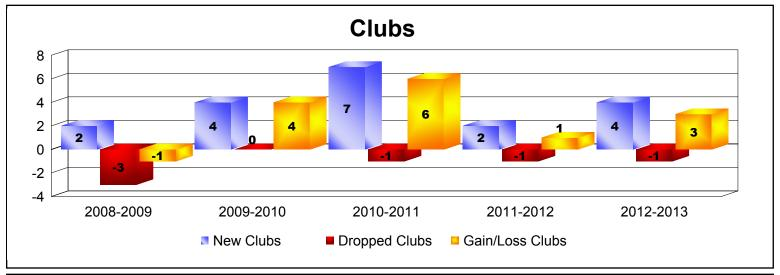


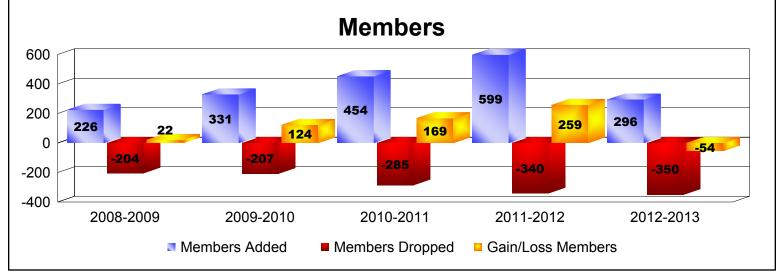


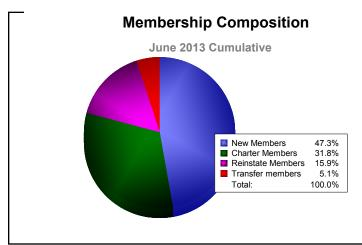


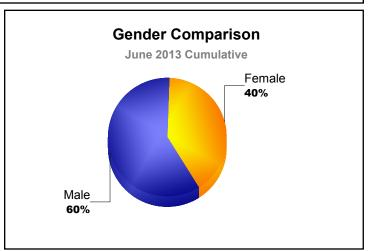
MBR0065 Page 1 of 3 9/12/2013 11:20:17AM

Year	New Clubs	Dropped Clubs	Gain/ Loss Clubs	New Members	Charter Members	Reinstate Members	Transfer Members	Total Member Added	Total Members Dropped	Gain/ Loss Members
2008-2009	2	-3	-1	152	40	16	18	226	-204	22
2009-2010	4	0	4	189	95	23	24	331	-207	124
2010-2011	7	-1	6	226	179	40	9	454	-285	169
2011-2012	2	-1	1	451	72	57	19	599	-340	259
2012-2013	4	-1	3	140	94	47	15	296	-350	-54
Average	4	-1	3	232	96	37	17	381	-277	104



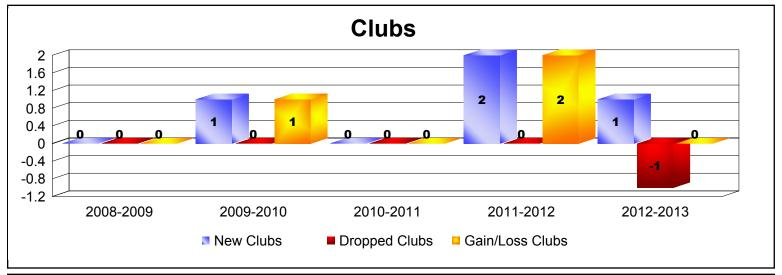


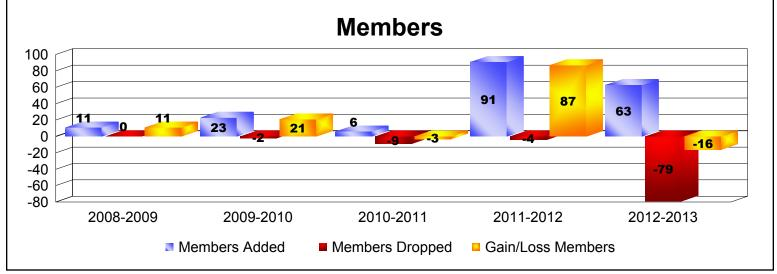


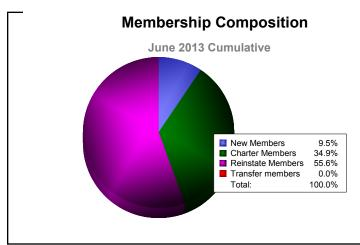


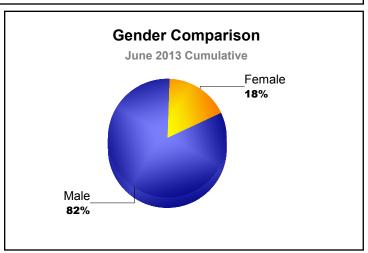
MBR0065 Page 2 of 3 9/12/2013 11:20:17AM

Year	New Clubs	Dropped Clubs	Gain/ Loss Clubs	New Members	Charter Members	Reinstate Members	Transfer Members	Total Member Added	Total Members Dropped	Gain/ Loss Members
2008-2009	0	0	0	11	0	0	0	11	0	11
2009-2010	1	0	1	1	22	0	0	23	-2	21
2010-2011	0	0	0	6	0	0	0	6	-9	-3
2011-2012	2	0	2	39	52	0	0	91	-4	87
2012-2013	1	-1	0	6	22	35	0	63	-79	-16
Average	1	0	1	13	19	7	0	39	-19	20









MBR0065 Page 3 of 3 9/12/2013 11:20:17AM